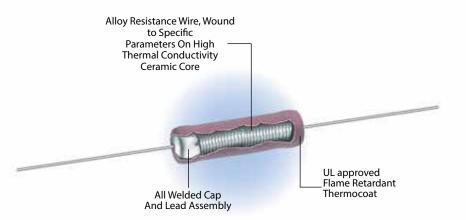
Rev Date: 04/01/2022





FUSIBLE RESISTORS SILICONE / CEMENT COATED

FUSIBLE RESISTORS

• Flame Retardant Silicone Coated Safety Version Available


> • 1W to 5W • 10R to 100R



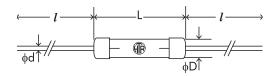


UL RECOGNIZED
As per UL 1412 Fusing Resistors and Temperature-Limited Resistors
UL file # E 342534

In order to meet the growing demand worldwide for resistors to fuse or blow as a safety measure, HTR can provide fusible resistors which fuse or blow if they are subjected to an abnormal spike of voltage / current or in the event of malfunction of the circuit.



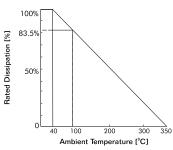
PHYSICAL CONFIGURATION



HTR TYPE	POWER RATING at 40°C (Ambient)	DIMENSIONS (mm)				RESISTANCE		TYPICAL
		* L (max)	D (max)	<i>l</i> ±1.5	d ±0.05	RANG min	E WEIGHT PER PC (gms)	
A-1F*/ A1FS*	1W	6.75	4.50	38	0.6	10R	100R	0.60
H-1F*/ H1FS*	1W	9.5	4.5	38	0.8	10R	100R	0.7
A-2F* / A-2FS*+	2W	9.2	3.6	38	0.8	10R	100R	0.55
H-2F* / H-2FS*	2W	11.5	4.5	38	0.8	10R	100R	0.75
D-2F* / D-2FS*	2W (70°C)	14.5	6.0	38	0.8	10R	100R	1.2
H-3AF* / H-3AFS*+	3W	11.5	5.5	38	0.8	10R	100R	1.1
H-3F* / H-3FS*	3W	15.5	6.0	38	0.8	10R	100R	1.4
H-4F* / H-4FS*+	4W	16.0	6.0	38	0.8	10R	100R	1.4
5ACF* / 5ACFS*+	5W	16.8	7.5	38	0.8	10R	100R	1.8
A-5F* / A-5FS*	5W	15.7	5.9	38	0.8	10R	100R	1.35

- Coating overflow on each lead not to exceed half of 'D'.
- Resistance values below the minimum range can be supplied on request.
 Certified to UL 1412

DERATING CURVE



ELECTRICAL AND ENVIRONMENTAL CHARACTERISTICS / DATA

PARAMETER/PERFORMANCE TEST & TEST METHOD	PERFORMANCE REQUIREMENTS		
Power Rating (Rated Ambient Temperature) to zero at +350°C - Refer Derating Curve above	Full Power dissipation at 40°C and linearly derated		
Resistance Tolerances Available	±10% (K); ±5% (J); ±3% (H); ±2%(G); ±1% (F)		
Temperature Range	-55°C to +350°C with suitable derating as per derating curve.		
Voltage Rating / Limiting Voltage / Max. Working Voltage	V⇒√PxR		
Dielectric Withstanding Voltage / Voltage Proof (based on limiting voltage x 2 for 60 secs)	$\Delta R \pm (1\% + R05)$ - No flashover, mechanical damage, arcing or insulation breakdown		
Short Time Overload (5 x Rated Power for 5 secs)	$\Delta R \pm (2\% + R05)$		
Temperature Co-efficient of Resistance	± 60 ppm /°C for <10R - Average ± 90 ppm /°C or ± 30 ppm /°C for >10R depending on wire selected		
Insulation Resistance	>1000MΩ (Min)		
Temperature Cycling (Room temperature -55°C Room Temperature 200°C Room Temperature for 5 cycles)	$\Delta R \pm [2\% + R05]$		
Damp Heat (Steady State) (40°C at 93% R.H for 1000 hours - no load applicable)	ΔR ± [≤5% + R05] - Average		
Endurance - Load Life (70°C with limiting voltage - 1.5 hours on / 0.5 hours off for 1000 hours)	$\Delta R \pm [\leq 5\% + R05]$ - Average		
Solvent Resistance (IPA for 60 secs ±10 secs)	No effect on coating / marking		

Rev Date: 04/01/2022

www.htr-india.com FUSIBLE RESISTORS

SILICONE / CEMENT COATED

MECHANICAL SPECIFICATIONS

PARAMETER/PERFORMANCE TEST & TEST METHOD	PERFORMANCE REQUIREMENTS		
Terminal Tensile Strength	50 Newtons		
Resistance To Soldering Heat (260°C - 270°C for 10 secs)	$\Delta R \pm [0.5\% + R05] - Typical$		
Solderability (As per IEC pub. 60068 - 2 - 20 Ta)	Must meet the requirements laid down		
Marking	As per IEC Pub. 60062		

Note: Contrary to popular belief, fusible resistors are not standard resistor types and each type of fusible resistor must be tailor designed to suit a particular application.

TYPICAL APPLICATIONS

As mentioned previously, a fusible resistor is a tailormade dual purpose component –

a. In normal conditions it functions as a resistor.

b. In high overload / fault conditions it acts as a fuse / safety device.

ORDERING INFORMATION

AT HTR, A SPECIAL "SAFETY VERSION" IS AVAILABLE IN FRS SERIES FOR RESISTANCE VALUES ≥10R

WHERE THE RESISTOR WILL FUSE INSTANTANEOUSLY WHEN MAINS VOLTAGE 220 / 240V IS APPLIED WITH NO FLAME OR EXPLOSION. THE SAFETY VERSION OF THIS TYPE IS DENOTED BY ALPHABET'S' AFTER THE NAME OF THE SERIES e.g. for the type H-1F, the safety version will be termed as H-1FS.

For resistance values <10R the fusing timing and suitability must be tested for each individual application.

Precautions to be taken: Before conducting this test, the voltage must be correctly set / adjusted by first using a dummy piece which should then be discarded.

ORDERING INFORMATION

Series	Туре	Packing	Resistance Value	Tolerance
FRS	H2F*/ H2FS*	Bulk H2F*/ H2FS* Tape & Ammo H2F*T / H2FS*T Tape & Reel H2F*TR / H2FS*TR	15R	К

FOR EXAMPLE

- 1. For Tape & Ammo packing H2F*T / H2FS*T
- 2. For Tape & Reel H2F*TR / H2FS*TR

NOTE: THE CUSTOMER IS STRONGLY ADVISED TO ASCERTAIN THE SUITABILITY OF THE RESISTOR FOR HIS PARTICULAR APPLICATION BEFORE ORDERING IN BULK.